

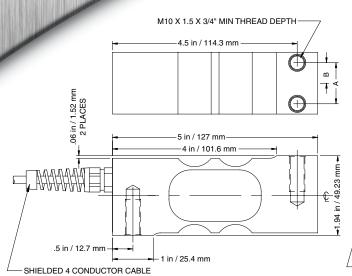
Zero Balance:

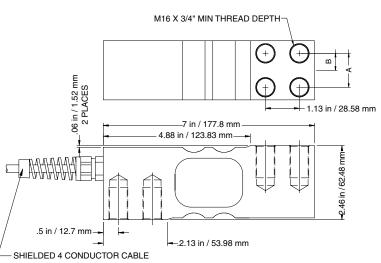
± 0.0015%/ F of rated output

Single Point SP-LM Series

Heavier-Capacity, Stainless Steel Load Cells

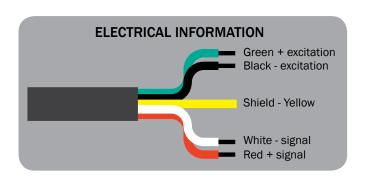






MODEL	CAPACITY	"A"	"B"
SP-200LM	200 lb / 90 kg	1 in / 25.4 mm	0.5 in / 12.7 mm

MODEL	CAPACITY	"A"	"B"
SP-500LM	500 lb / 225 kg	1.125 in / 28.6 mm	0.562 in / 14.3 mm
SP-1000LM	1,000 lb / 455 kg	1.125 in / 28.6 mm	0.562 in / 14.3 mm





VCAP CERTIFIED

Cardinal Scale has been formally audited and found to be fully compliant with the Verified Conformity Assessment Program (VCAP) administered by the National Type Evaluation Program (NTEP) of the National Conference on Weights and Measures (NCWM).

Cardinal Scale reserves the right to improve, enhance or modify features and specifications without prior notice. All registered trademarks are the property of their respective owners.

Cardinal Scale Manufacturing Co.
203 E. Daugherty, Webb City, MO 64870 USA
Ph: 417-673-4631 or 800-441-4237 • Fax: 417-673-5001
www.CardinalScale.com

SOLD BY:

